		Diagonal Span If Required	All Traffic Signals	Pedestrian	Pushbutton	Case Sign or Street Sign if Required	
	Color	20/C	7/C	7/C	2/C	3/C	
1	White	Common (case sign)	Common	Common	Common	Common	
2	Black	Case sign	Spare	Spare	24V+	120V AC	
3	Red	A Ø-Red	A Ø-Red	DW1		Ground	
4	Green	A Ø-Green	A Ø-Green	W1			
5	Orange	A Ø-Amber	A Ø-Amber	DW2			
6	Blue	Green arrow	Green arrow	W2			
7	White w/black tracer	C Ø-Amber	FYA	Spare common			
8	Green w/black tracer	B Ø-Green					
9	Orange w/black tracer	B Ø-Amber					
10	Red w/black tracer	B Ø-Red					
11	Blue w/black tracer	C Ø-Green					
12	Black w/white tracer	C Ø-Red					
13	Green w/white tracer	D Ø-Green					
14	Orange w/red tracer	D Ø-Amber					
15	Red w/white tracer	D Ø-Red					
16	Black w/red tracer	FYA					
17	Blue w/white tracer	Spare					
18	Blue w/red tracer	Common					
19	White w/red tracer	Common					
20	Red w/green tracer	Case sign ground					

#12/3-conductor-colors 1 through 3 #16/7-conductor-colors 1 through 7 #14/12-conductor-colors 1 through 12 #14/20-conductor-colors 1 through 20 #12/2-conductor shielded 1 through 2

COLOR CODE FOR WIRING CONNECTION SIGNAL LAMPS

NOTE:

Neutrals from each LED shall be on individual terminals on terminal strip inside signal head, so that each neutral can be individually removed without affecting the performance of any other LED.

For 7/C traffic signal wires apply phase tape at any termination point as follows:

A Ø-Green

B Ø-Orange

C Ø-Red

D Ø-Blue

NOT TO SCALE

File: PW:TR/Sig/Web/OCSD/Develop/oc 026a.dgn

Rev. 09/18/12

EMDOT PREPARED BY TRAFFIC AND SAFETY

DRAWN BY: CHECKED BY: ENGINEER OF DELIVERY

ENGINEER OF DEVELOPMENT (SPECIAL DETAIL) FHWA APPROVAL DATE

MICHIGAN DEPARTMENT OF TRANSPORTATION BUREAU OF HIGHWAYS DELIVERY STANDARD PLAN FOR COLOR CODE FOR WIRING OF SIGNALS

APRIL 2010 0C-026-A PLAN DATE

AS-LET PLAN REVISIONS NO. DATE AUTH DESCRIPTION NO. DATE AUTH DESCRIPTION

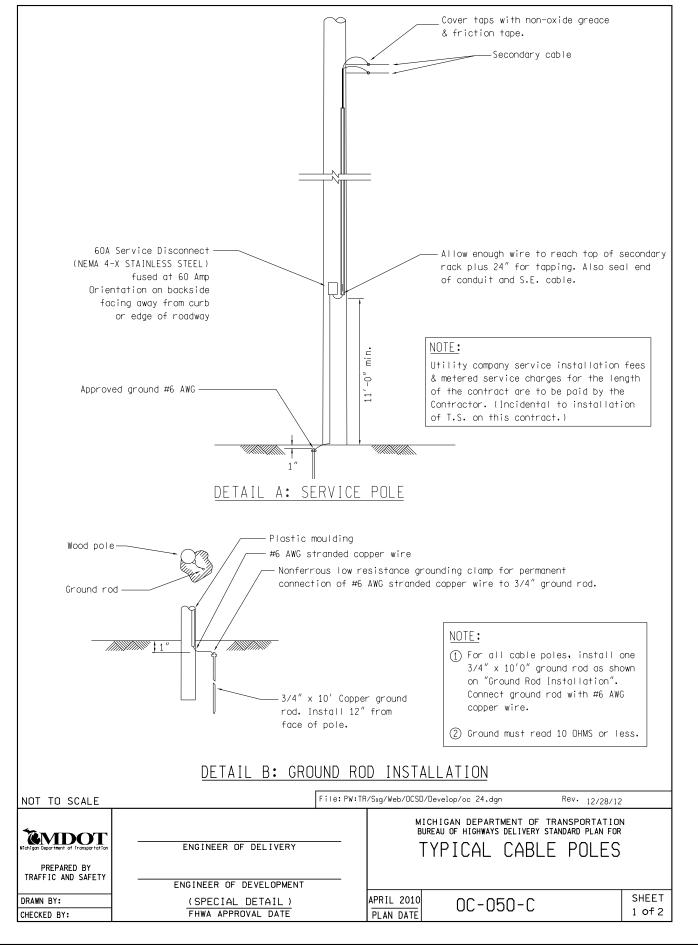
EMDOT

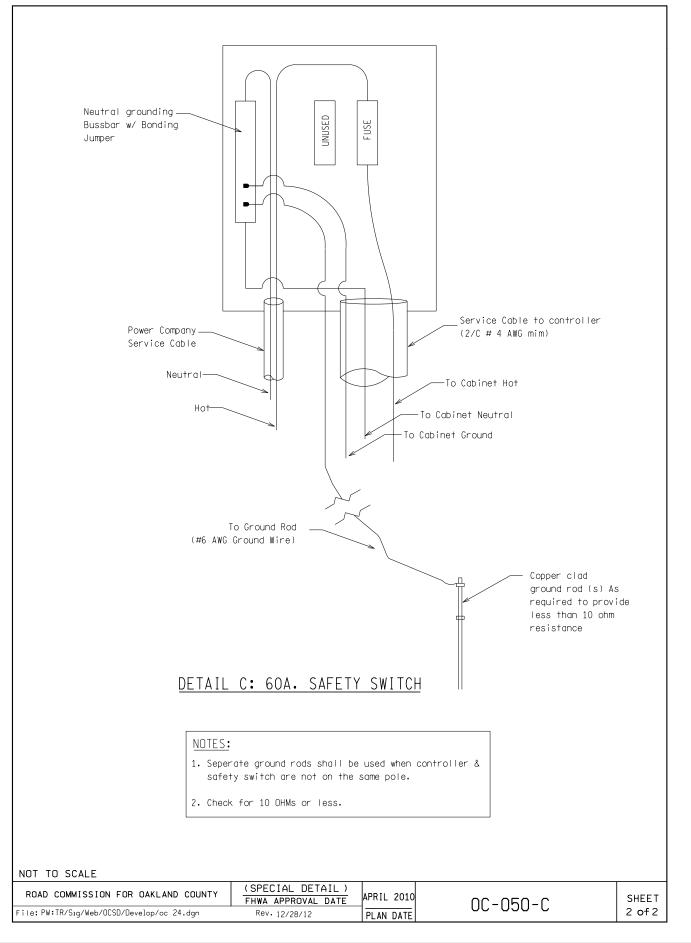
DATE:	CS:
DESIGN UNIT:	JN:
TSC:	JIN.

DRAWING SHEET

SHEET

1 of 1





AS-LET PLAN REVISIONS

NO. DATE AUTH DESCRIPTION NO. DATE AUTH DESCRIPTION

Output

Description

Output

Description

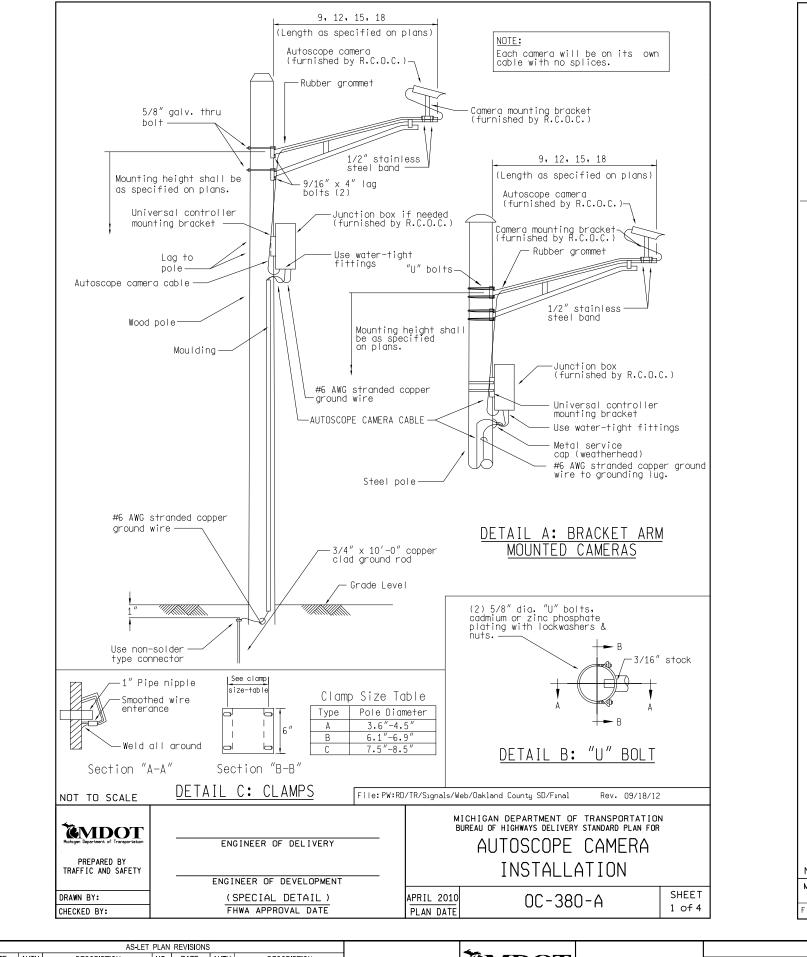
Output

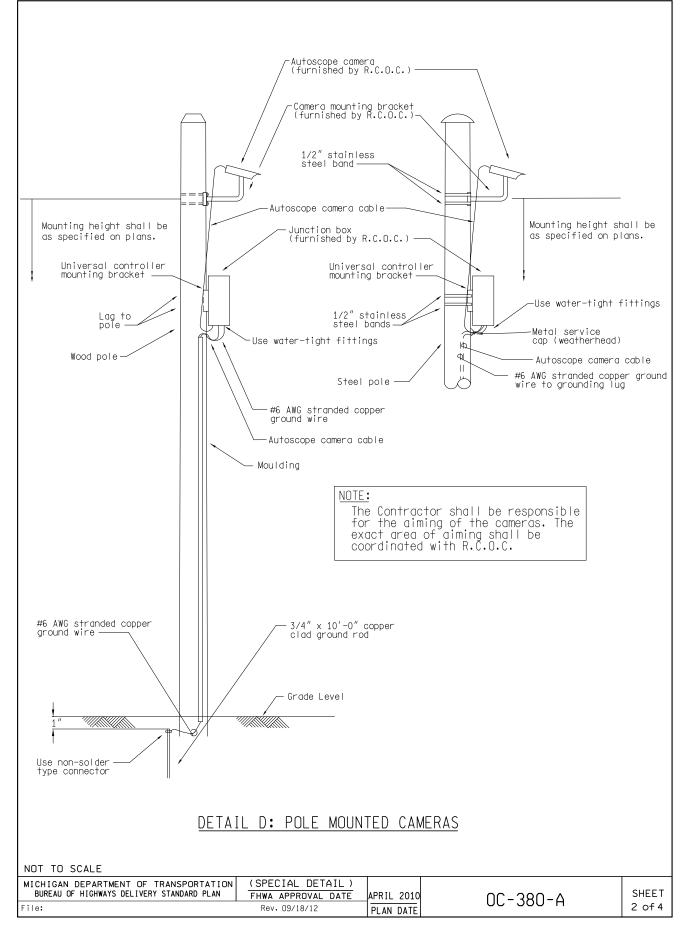
Description

Description

MIchigan Department of Transportation

 DATE:
 CS:
 DESIGN UNIT:
 <th






AS-LET PLAN REVISIONS

NO. DATE AUTH DESCRIPTION NO. DATE AUTH DESCRIPTION

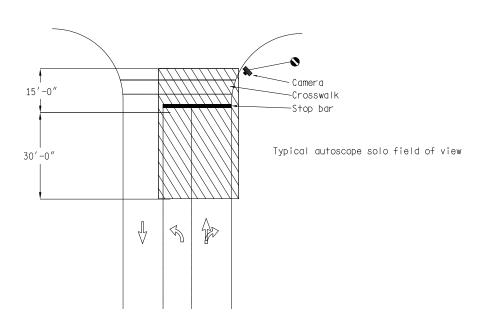
Michigan Department of Transportation

	DATE:	CS:	DRAWING	SHEET
	DESIGN UNIT:	- JN:		
FILE:	TSC:			



Wire Color	Signal	Terminal
Brown	24V. PWR	1
White	24V. RTN	2
Green	EARTH GRD	3
Blue	SUP RX+	4
White	SUP RX-	5
Red	SUP TX+	6
Blue	SUP TX-	7
Orange	DET+	8
White	DET-	9
Grey	VIDEO+	10
White	VIDEO-	11

DETAIL C: AUTOSCOPE SOLO COMMUNICATIONS INTERFACE PANEL DIAGRAM



DETAIL D: TYPICAL AUTOSCOPE SOLO FIELD OF VIEW DIAGRAM

NOT TO SCALE

MICHIGAN DEPARTMENT OF TRANSPORTATION BUREAU OF HIGHWAYS DELIVERY STANDARD PLAN	(SPECIAL DETAIL) FHWA APPROVAL DATE	APRIL 2010	UC-38U-V	SHEET
File:	Rev. 09/18/12	PLAN DATE	0C 300 H	4 of 4

AS-LET PLAN REVISIONS		•	DATE:	CS:	DRAWING SHEET
NO. DATE AUTH DESCRIPTION NO. DATE AUTH DESCRIPTION			DESIGN UNIT:	INI	
	Michigan Department of Transportation	FILE:	TSC:	JIN.]